

G600 series



CE CB

Features

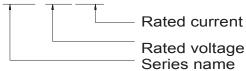
- Charger for lithium batteries (Li-ion,LiFePO4and lithium manganese) and Lead-Acid batteries
- Built- in 4 stage charging curve(For Lithium batteries) and 3 stage charging curve(For Lead-Acid batteries)
- Universal AC input / Full range(90-264V~)
- Built- in active PFC function
- Protection: Short circuit / Over voltage /Over temperature /Battery over voltage / Battery reverse polarity protection
- 1 years warranty

Description

G600 is a single output 600W AC/DC desktop type charger with 4 and 3 stage charging curve In addition to the embedded pre-defined charging curves, the default curve is programmable and thus able to accommodate different types of batteries, such as Lead- acid batteries (gel, flooded and AGM) and Lithium batteries(Li-ion,LiFePO4 and Lithium manganese).G600 can be set different charging voltage value, charging current value and charging end current value through USB, according to customer's own requirements. The LCD screen of G600 can display the voltage, current capacity, and preset voltage and current.

Mode Encoding

G600-XXXYYY



Applications

- Radio system backup solution
- Electric scooter charger
- Surveillance system
- Electric motorcycle\Electric sweeper

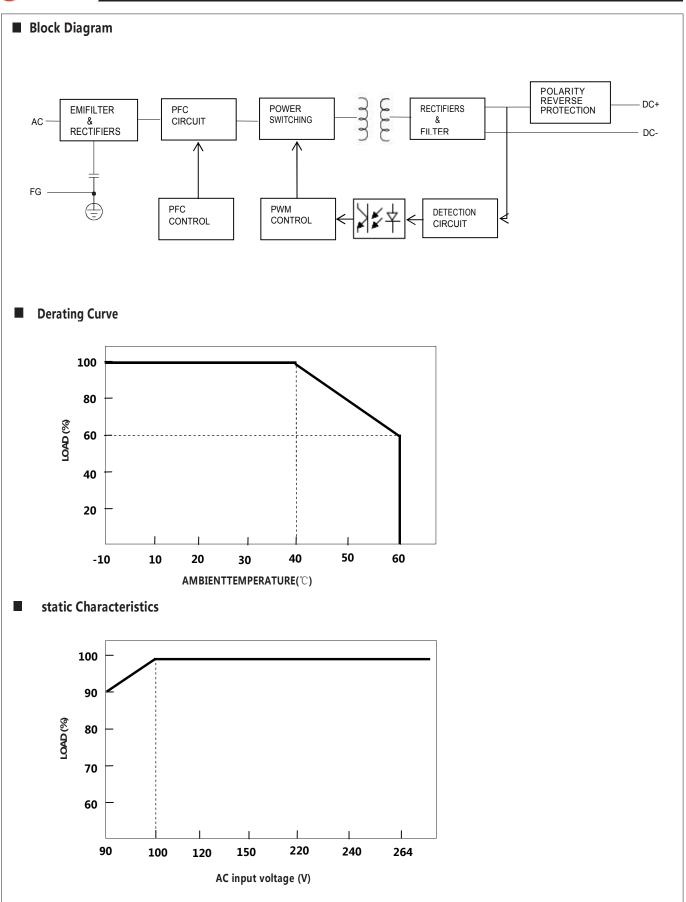
GREEN 600W Programmable Battery Charger SPECIFICATION (Lead-Acid battery charger)

G600 series

	MODEL	G600-147340	G600-294200	G600-441136	G600-588102	G600-735081
	Charge voltage (High voltage)	14.7V±1%	29.4V±1%	44.1V±1%	58.8V±1%	73.5V±1%
	Charge voltage range	10-14.7V	17.5-29.4V	25-44.1V	35-58.8V	42.5-73.5V
	Float charge (Low voltage)	13.8V±1%	27.6V±1%	41.4V±1%	55.2V±1%	69V±1%
	Charge current	34.0A±10%	20.0A±10%	13.6A±10%	10.2A±10%	8.1A±10%
OUTPUT	Charge-end current	≪7A ±20%	≪4A ±20%	≪2.7A ±20%	≪1A ±20%	≪1.6A ±20%
	Rated power	499.8W	588W	599.76	599.76W	595.35W
	Recommended battery capacity Note.3	60 - 200Ah	40 - 150Ah	30 - 100Ah	20 - 80Ah	15 - 60Ah
	Leakage current from battery (Typ.)	≤1mA				1
CHARGE NDICATOR	LCD display					
COMMUNIC ATION FUNCTION	USB / CAN / 485 Note.1	Display voltage, current, capacity The battery type (Lead acid, Lithium battery,LiFePO4 battery), charging voltage and charging current can be set by USB interface, Communication with external devices via CAN or RS485.				
INPUT	Rated input voltage	100 - 240VAC 50 / 60Hz				
	Input voltage range Note.4	90 - 264VAC				
	Power factor (Typ.)	PF>0. 98@AC100V,Full load				
	Input current (Typ.)	5.8A@115VAC 2.8A@230VAC				
	Inrush current (Typ.)	Cold start75A @230VAC				
	Standby input power	< 2.5W				
	Efficiency (Typ.)	90%	92%	92%	93%	93%
	Short circuit Note.5	Protection type : Shu	t down output	L		
	Over voltage	>15.5V*N				
ROTECTION		By internal relay				
	Over temperature	Shut down output, recovers automatically after temperature goes down				
	Working temperature	-10 - +40℃ (Refer to " Derating Curve")				
ENVIRONMENT	Working humidity	0 - 90% RH				
	Storage temperature, humidity	-40 - +70℃, 0- 95% RH				
	Cooling	Fan convection				
	Vibration resistance	10-50Hz,2G10min.1cycle,60min.eachalongX,Y,Zaxes				
	Max. temperature rise	< 40°C on casing				
	Hi-Pot Insulation	i/p to o/p: 3000V (1 min)				
	Safety standards	IEC62368-1				
	EMC Emission	Parameter	Standard			Test Level I Note
AFETY&E		Conducted	EN55032 FCC P	ART15		Class B
IC(Note.6)		Radiated	EN55032 FCC P	EN55032 FCC PART15		Class B
		Harmonic Current	EN61000-3-2	EN61000-3-2		
		Voltage Flicker	EN61000-3-3			
	EMC IMMUNITY	EN61000-4-2,EN61000-4-3,EN61000-4-4,EN61000-4-5,EN61000-4-6,EN61000-4-8,EN61000 11				
OTHERS	MTBF	30000Н				
	Dimension	240*117*66mm (L*W*H)				
	Weight	1500g				
NOTE	 Modification for charger specification may be required for different battery specification. Please contact battery vendor and Green digital power for details. All parameters NOT specially mentioned are measured at 230VAC input, rated load and 25°C of ambient temperature. This is Green suggested range. Please consult your battery manufacturer for their suggestions about maximum charging current limitation. Derating may be needed under low input voltages. Please check the derating curve for more details. This protection mechanism is specified for the case the short circuit occurs after the charger is turned on. The battery charger is considered as an independent unit, but the final equipment still need to re-confirm that the whole system complies with the EMC directives. For guidance on how to perform these EMC tests, please refer to "EM I testing of component power supplies." 					



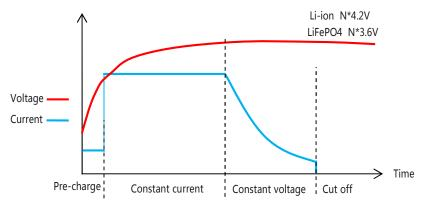
G600 series



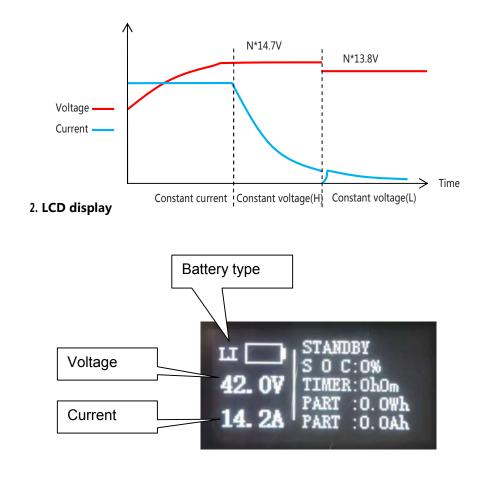


Function Manual

1. Charging Curve



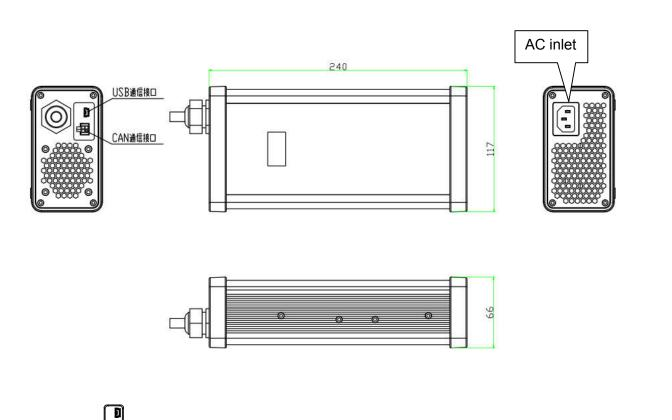
◎ 3stage charging curve(Lead-Acid battery charger)

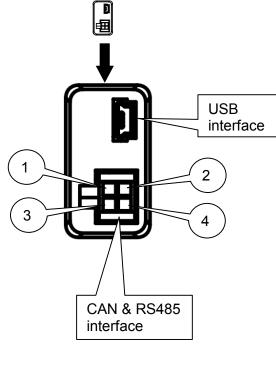


CREEN 600W Programmable Battery Charger

G600 series

Mechanical specification





Communication Terminal Pin No. Assignment

• When using CAN communication

Pin No.	Assignment
1	CANH
2	5V+
3	CANL
4	5V-

• When using RS485 communication

Pin No.	Assignment
1	RS485-B
2	5V+
3	RS485-A
4	5V-