

G600 series



CE CB

Features

- Charger for lithium batteries (Li-ion,LiFePO4and lithium manganese) and Lead-Acid batteries
- Built- in 4 stage charging curve(For Lithium batteries) and 3 stage charging curve(For Lead-Acid batteries)
- Universal AC input / Full range(90-264V~)
- Built- in active PFC function
- Protection: Short circuit / Over voltage /Over temperature /Battery over voltage / Battery reverse polarity protection
- 1 years warranty

Description

G600 is a single output 600W AC/DC desktop type charger with 4 and 3 stage charging curve In addition to the embedded pre-defined charging curves, the default curve is programmable and thus able to accommodate different types of batteries, such as Lead- acid batteries (gel, flooded and AGM) and Lithium batteries(Li-ion,LiFePO4 and Lithium manganese).G600 can be set different charging voltage value, charging current value and charging end current value through USB, according to customer's own requirements. The LCD screen of G600 can display the voltage, current capacity, and preset voltage and current.

Mode Encoding

G600-XXXYYY



Applications

- Radio system backup solution
- · Electric scooter charger
- Surveillance system
- Electric motorcycle\Electric sweeper

GREEN 600W Programmable Li-ion Battery Charger **SPECIFICATION (Lead-Acid battery charger)**

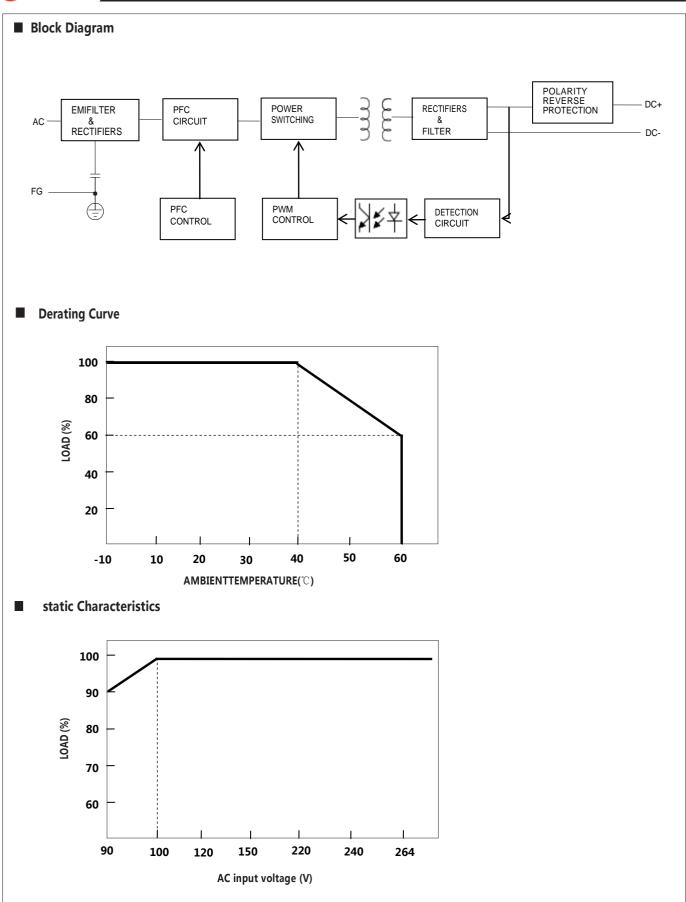
G600 series

	MODEL	G600-147340	G600-294200	G600-441136	G600-588102	G600-735081
	Charge voltage (High voltage)	14.7V±1%	29.4V±1%	44.1V±1%	58.8V±1%	73.5V±1%
	Charge voltage range	10-14.7V	17.5-29.4V	25-44.1V	35-58.8V	42.5-73.5V
OUTPUT	Float charge (Low voltage)	13.8V±1%	27.6V±1%	41.4V±1%	55.2V±1%	69V±1%
	Charge current	34.0A±10%	20.0A±10%	13.6A±10%	10.2A±10%	8.1A±10%
	Charge-end current	≪7A ±20%	≪4A ±20%	≤2.7A ±20%	≪1A ±20%	≤1.6A ±20%
	Rated power	499.8W	588W	599.76	599.76W	595.35W
	Recommended battery capacity Note.3	60 - 200Ah	40 - 150Ah	30 - 100Ah	20 - 80Ah	15 - 60Ah
	Leakage current from battery (Typ.)	≤1mA				
	LCD display	Display voltage, current, capacity				
COMMUNIC ATION FUNCTION	USB / CAN / 485 Note.1	The battery type (Lead acid, Lithium battery,LiFePO4 battery), charging voltage and charging current can be set by USB interface, Communication with external devices via CAN or RS485.				
INPUT	Rated input voltage	100 - 240VAC 50 / 60Hz				
	Input voltage range Note.4	90 - 264VAC				
	Power factor (Typ.)	PF>0. 98@AC100V,Full load				
	Input current (Typ.)	5.8A@115VAC 2.8A@230VAC				
	Inrush current (Typ.)	Cold start75A @230VAC				
	Standby input power	< 2.5W				
	Efficiency (Typ.)	90%	92%	92%	93%	93%
	Short circuit Note.5	Protection type : Shut	down output			
PROTECTION	Over voltage	>15.5V*N				
	Reverse polarity	By internal relay				
	Over temperature	Shut down output, recovers automatically after temperature goes down				
ENVIRONMENT	Working temperature	-10 - +40°C (Refer to " Derating Curve")				
	Working humidity	0 - 90% RH				
	Storage temperature, humidity	-40 - +70°C, 0- 95% RH				
	Cooling	Fan convection				
	Vibration resistance	10-50Hz,2G10min.1cycle,60min.eachalongX,Y,Zaxes				
SAFETY&E MC(Note.6)	Max. temperature rise	< 40°C on ca sing				
	Hi-Pot Insulation	i/p to o/p: 3000V (1 min)				
	Safety standards	IEC62368-1				
		Parameter	standard			Test Level I Note
	EMC Emission	Conducted	EN55032FCCPART	EN55032FCCPART15		Class B
		Radiated	EN55032FCCPART	EN55032FCCPART15		Class B
		Harmonic Current		EN61000-3-2		
		Voltage Flicker	EN61000-3-3			·····
	EMC IMMUNITY	EN61000-4-2, EN61000-4-3, EN61000-4-4, EN61000-4-5, EN61000-4-6, EN61000-4-8, EN61000- 11				
OTHERS	MTBF	30000H				
	Dimension	240*117*66mm (L*W*H)				
	Weight	1500g				
NOTE	 Modification for charger specification may be required for different battery specification. Please contact battery vendor and Green digital power for details. All parameters NOT specially mentioned are measured at 230VAC input, rated load and 25°C of ambient temperature. This is Green suggested range. Please consult your battery manufacturer for their suggestions about maximum charging current limitation. Derating may be needed under low input voltages. Please check the derating curve for more details. This protection mechanism is specified for the case the short circuit occurs after the charger is turned on. The battery charger is considered as an independent unit, but the final equipment still need to 					



600W Programmable Li-ion Battery Charger

G600 series

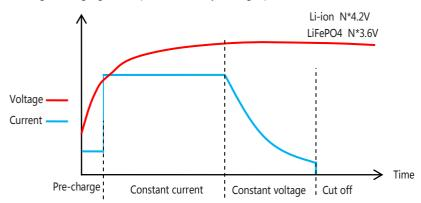




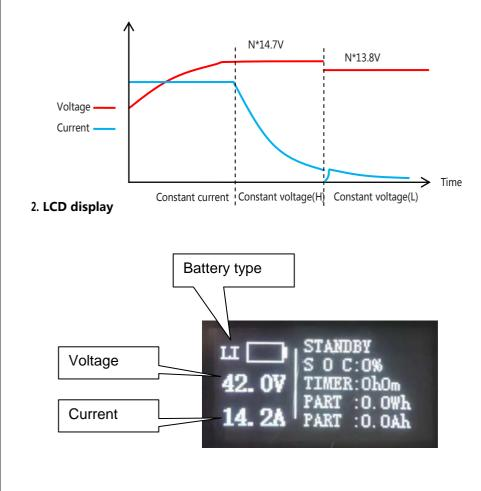
Function Manual

1. Charging Curve

◎ 4stage charging curve(Li-ion battery charger)



© 3stage charging curve(Lead-Acid battery charger)



CREEN 600W Programmable Li-ion Battery Charger

G600 series

Mechanical specification

